Foreign trade turnover of the Republic of Kazakhstan

Date of release: 15.09.2023 Next date of release: 13.10.2023

- 1. Key points Foreign trade in goods Mutual trade with the EAEU countries
- 2. Dynamics of foreign trade turnover
- 3. Glossary
- 4. Methodological notes
- 5. Links to related publications
- 6. Useful links

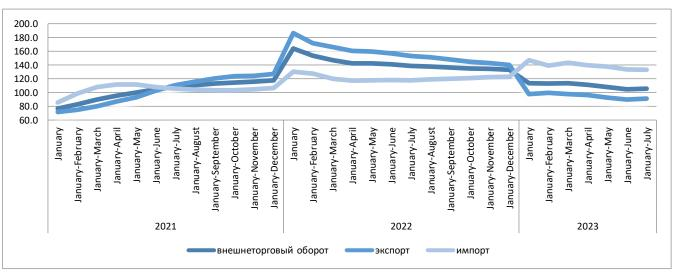
1. Key points

The foreign trade turnover of Kazakhstan in January-July 2023 amounted to 79488.8 million US dollars and increased by 5.7% compared to January-July 2022 in nominal terms, including exports – 44755.7 million US dollars (in nominal terms by 8.8% less), imports – 34733 million US dollars (32.9% more in nominal terms).

Picture 1.

Dynamics of foreign trade turnover of the Republic of Kazakhstan for 2021-2023

as a percentage of the corresponding period of the previous year



Mutual trade of Kazakhstan with the EAEU countries

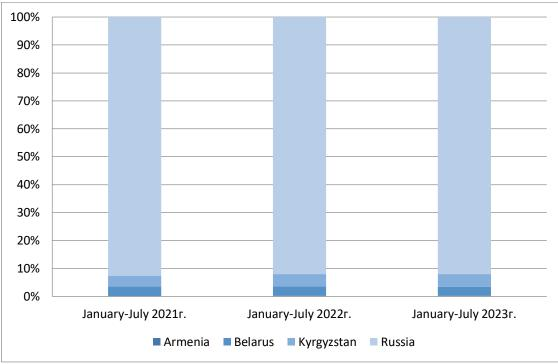
In January-July 2023 the mutual trade of the Republic of Kazakhstan with EAEU countries amounted to 16521.5 million US dollars, which in nominal terms is 5.6% more than in January-July 2022.

In January-July 2023 export of goods amounted to 6380.4 million US dollars (increased on 32.3%), import – 10141.1 million US dollars (decreased on 6.3%).

In general volume of external trade turnover of the Republic of Kazakhstan with the countries of the EAEU falls to the Russian Federation – 92%, then follows the Kyrgyz Republic – 4.6%, the Republic of Belarus – 3.3%, the Republic of Armenia – 0.1%.

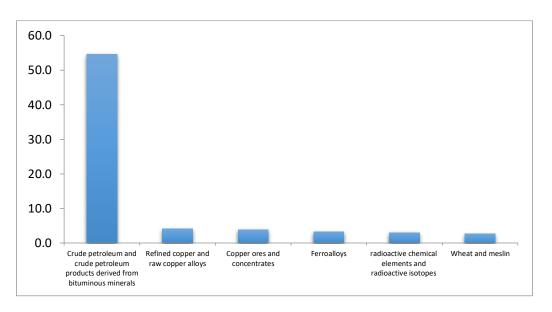
2. Dynamics of foreign trade turnover

Picture 2. The share of countries in the total volume of foreign trade turnover of the Republic of Kazakhstan with the EAEU countries



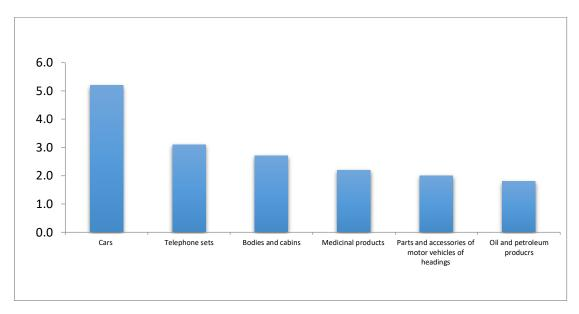
The main share of goods in the export of the Republic of Kazakhstan in January-July 2023 falls on such goods as: crude oil and crude oil products obtained from bituminous minerals (54.6%), refined copper and raw copper alloys (4.1%), copper ores and concentrates (3.6%), ferroalloys (3.3%), radioactive chemical elements and radioactive isotopes (3%), wheat and meslin (2.6%).

In terms of imports of the Republic of Kazakhstan, the largest share falls on the following goods: cars (5.2%), telephone sets (3.1%), bodies and cabins (2.8%), medicinal products (2.3%), parts and accessories of motor vehicles (2%), oil and petroleum products (1.9%),



Export from Kazakhstan 44755.7 million US dollars

Import to Kazakhstan 34733 million US dollars

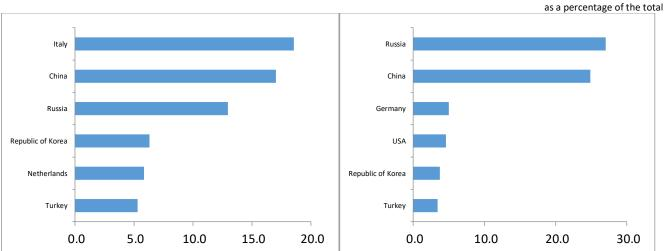


The main export partner countries of the Republic of Kazakhstan are: Italy (18.5%), China (17%), Russia (13%), the Republic of Korea (6.3%), Netherlands (5.9%), Turkey (5.3%).

The main countries partners of the Republic of Kazakhstan in imports are: Russia (27%), China (24.9%), Germany (5%), USA (4.6%), Republic of Korea (3.7%), Turkey (3.4%).

Countries partners

Picture 3.



3. Glossary

Foreign trade in goods - the import and export of goods between a Member State and third countries. Mutual trade in goods - import and export of goods between Member States

Export of goods - the export from the territory of one Member State to the territory of another Member State of goods that reduce the stock of material resources of the Member State.

Import of goods - importation into the territory of a Member State from the territory of another Member State of goods that are added to the stocks of material resources of the Member State.

4. Methodological notes

Mutual trade statistics are formed on the basis of statistical reporting data 1-TS "Report on mutual trade in goods with the member states of the Eurasian Economic Union" by the Bureau of National Statistics of the Agency for Strategic Planning and Reforms of the Republic of Kazakhstan in accordance with the provisions contained in the official publication of the UN Statistics Division " Statistics of International Trade in Goods: A Guide for Compilers" and the Unified Methodology for Maintaining Statistics of Mutual Trade and Customs Statistics of Foreign Trade in Goods of the Member States of the Eurasian Economic Union, approved by the Decision of the Board of the Eurasian Economic Commission dated December 25, 2018 No. 210.

The Commodity Nomenclature of Foreign Economic Activity of the Eurasian Economic Union is used as a classifier of goods.

Accounting for goods in the statistics of mutual trade in goods is carried out mainly on the basis of a common trade system, which involves accounting for all goods transferred between Member States that are added to the stocks of material resources of the Member States as a result of their importation into the territory of one Member State from the territory of another Member State or reduce the stocks of material resources of the Member State as a result of their importation store of the Member States as a result of their export from the territory of one Member State to the territory of another Member State.

5. Spreadsheets

Foreign trade turnover of the Republic of Kazakhstan The structure of export and import of goods The structure of exports and imports of goods of the Republic of Kazakhstan with the EAEU The main indicators of foreign trade Export and import of meat and meat products Regions of the Republic of Kazakhstan according to the statistics of mutual trade RK by 4, 6, 10 CNFEA signs of the EAEU in the context of product-country for 2023 RK by 4, 6, 10 CNFEA signs of the EAEU in the context of the country-commodity for 2023 The main indicators of mutual trade of the Republic of Kazakhstan by regions in 2023 Foreign trade turnover of the Republic of Kazakhstan by regions Dynamics of foreign trade turnover Agro-Industrial complex Export and import of services in the Republic of Kazakhstan Export and import of Kazakhstan for food products Export and import of processed agricultural products Export and import of livestock products Export and import of crop products On foreign and mutual trade of the Republic of Kazakhstan in goods by countries Results of the WTO RK Commodity structure of exports and imports

Responsible for release:
Department of Services and
Energy Statistics

Head of department: G. Karaulova Тел. +7 7172 74 90 60 **Exe:** Anes N. Тел. +7 7172 74 95 98 Эл.адрес: nu.anes@aspire.gov.kz Address: 010000, Astana Mangilik el avenue, 8 House of Ministries, entrance 4