# **Industry in January- August 2023**

Date of release: September 15, 2023 Next date of release: – October 17, 2023

- 1. Key points
- 2. Main indicators of industry performance in the reporting period
- 3. Glossary
- 4. Methodological notes
- 5. Links to related publications
- 6. Useful links

# 1. Key points

In January- August 2023 the industrial production index (hereinafter referred to as the IPP) in Kazakhstan amounted to 103.8%.

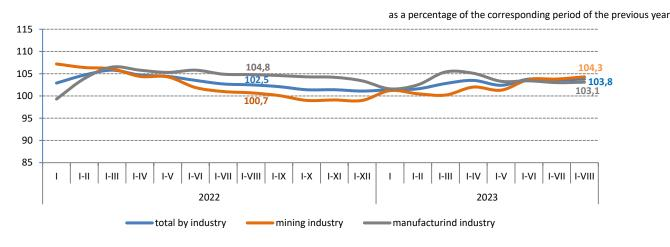
Production growth is observed in the mining industry and quarrying by 4.3%, manufacturing industry – by 3.1%, electricity, gas, steam, hot water and air-conditioned supply – by 5.4%, water supply; waste collection, processing and disposal, pollution control activities - by 5.5%.

Among the regions, the largest growth was recorded in Akmola, Almaty, Atyrau, Soltystik Kazakhstan regions and Almaty sity.

# 2. Main indicators of industry performance in the reporting period

In January- August 2023, industrial products were produced in the amount of 29952.3 billion tenge, of which in the mining industry - by 13958.7 billion tenge (46.6% of the total volume), in the manufacturing industry - by 14042.9 billion tenge (46.9%).

### **Industrial production indices**



# **Dynamic tables:**

<u>Indices of industrial production of the Republic of Kazakhstan by type of activity Volume of industrial production by type of economic activity by regions</u>

# Indices of industrial production by types of activity

in percentages

	January- July 2023 by January- July 2022	August 2023 to		January- August
		July 2023	August 2022	2023 by January- August 2022
Industry	103.6	101.9	105.4	103.8
Mining and quarrying	103.8	97.1	108.0	104.3
Manufacturing industry	103.0	107.1	103.4	103.1
Power supply, gas supply, steam supply and				
air conditioning	106.3	91.8	99.1	105.4
Water supply; sewerage system, control over the collection and distri-				
bution of waste	106.2	104.3	100.6	105.5

In the mining industry and quarrying in January- August 2023, the IPP was 104.3%, due to an increase in the production of crude oil (106.6%), natural gas (103.2%), ores other than iron (101.2%) and other minerals (113.6%).

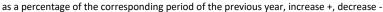
In the manufacturing industry, the IPP in the reporting period compared to the same period in 2022 amounted to 103.1%. The growth was recorded in the production of food by 4%, beverages – by 5.4%, goods of chemical industry - by 3.1%, rubber and plastic products – by 7.5%, finished metal products, except machinery and equipment – by 6.4%, mechanical engineering - by 28.1%.

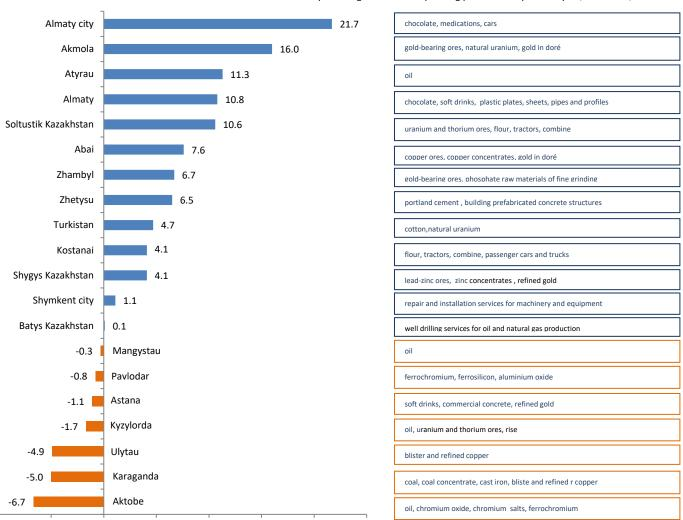
In the supply of electricity, gas, steam, hot water and conditioned air, the IPP amounted to 105.4% due to an increase in the production and distribution of gaseous fuel through pipelines by 19.2%, and the supply of steam, hot water and conditioned air by 6.9%.

In water supply, collection, treatment and disposal of waste, activities to eliminate pollution, the IPP in January-August 2023 amounted to 105.5%. Volumes of water collection, treatment and distribution increased by 9.4%.

An increase in production volumes was recorded in 13 regions of the republic, a decrease is observed in Aktobe, Karagandy, Kyzylorda, Mangystay, Ulytau, Pavlodar regions and Astana sity.

#### Industrial production index





# Spreadsheets:

The volume and indices of industrial production by type of activity in January-August 2023
The volume of products (goods, services) in the whole industry by regions in January-August 2023
Industrial output in physical terms in January-August 2023

## 3. Glossary

The volume of industrial production in value terms is the cost of all finished products (products) produced by the enterprise, semi-finished products of its production (both from its own raw materials and materials, and from raw materials and materials of the customer), intended for sale to the side, its capital construction and its non-industrial divisions, issuing to its employees on account of wages, as well as works and services of an industrial nature, performed on orders.

The volume of industrial production in physical terms is the output of specific types of products in physical terms. The volume of industrial production in physical terms is taken into account in terms of gross output, including products spent on industrial and production needs within a given enterprise and produced from raw materials supplied by the customer.

The index of industrial production is a relative indicator that characterizes the change in the volume of industrial production in the periods being compared.

## 4. Methodological notes

The information base for the formation of indicators of industrial products (goods, services) is the primary data of nationwide statistical observations of industrial enterprises, enterprises with a secondary activity of "Industry", individual enterpreneurs, peasant or farm enterprises.

To calculate the index of industrial production, a method is used based on the dynamics of physical indicators for an established set (basket) of representative goods, followed by a step-by-step aggregation of individual (commodity) indices into indices by types of economic activity. Indices for large populations are calculated as a weighted average of the constituent elements of these populations.

More detailed methodological explanations are available at the following links:

Methodology for calculating the index of industrial production

Methodology for the formation of indicators and the calculation of the gross output of industrial products (goods, services)

## 5. Links to related publications

Statistical compilation "Industry in the Republic of Kazakhstan"

Statistical compilation "Balances of resources and use of the most important types of raw materials, industrial and technical products and consumer goods in the Republic of Kazakhstan"

Statistical bulletin "Resources and use of certain types of products (goods) and raw materials in the Republic of Kazakhstan"

### 6. Useful links

Statistical form " Report of the enterprise on the production and shipment of products (goods, services) " (index 1-P, monthly)

Statistical form "Report of the enterprise on the production of products (goods, services)" (index 1-P, quarterly ) Information and analytical system "Taldau"

**Quality Report** 

Responsible for release:	Director of the Department:	Executor:	Address:
Department of Statistics	A. Shauenova	S. Tileubergen	010000, Astana city
production and environment	Tel. +7 7172 749056	Tel. +7 7172 749774	Mangilik el avenue, 8
		E - mail : sy.tileubergen@aspire.gov.kz	House of Ministries, Entrance 4