

On domestic trade in the Republic of Kazakhstan

Date of release: 12.01.2024
Date of next release: 12.02.2024

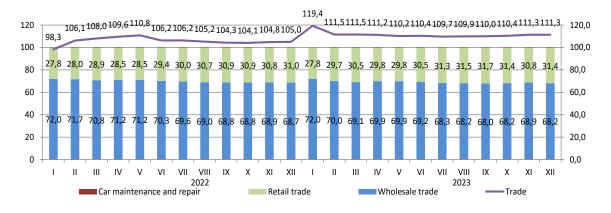
1. Key points;

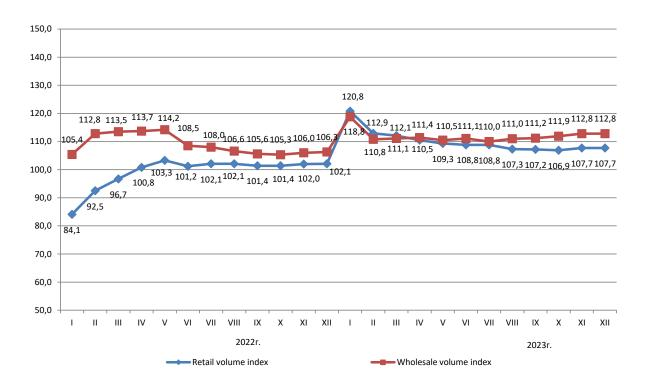
- 1.1 Retail trade;
- 1.2 Wholesale trade;
- 1.3 Commodity exchanges;
- 1.4 Trading markets;
- 2. Dynamics: main indicators of domestic trade;
- 3. Glossary;
- 4. Methodological explanations;
- 5. Links to related publications;
- 6. Useful links.

1. Key points

- IPV in the Trade sector in January-December 2023 compared to the corresponding period last year amounted to 111.3% (January-December 2022 105%).
- In January-December 2023, IPV of wholesale trade amounted to 112.8% (in January-December 2022 106.3%). IPV of the retail trade amounted to 107.7% (in January-December 2022 102.1%).
- A significant share in the total volume of the industry falls on wholesale trade, the share of which is 68.2%, the share of retail trade is 31.4%.

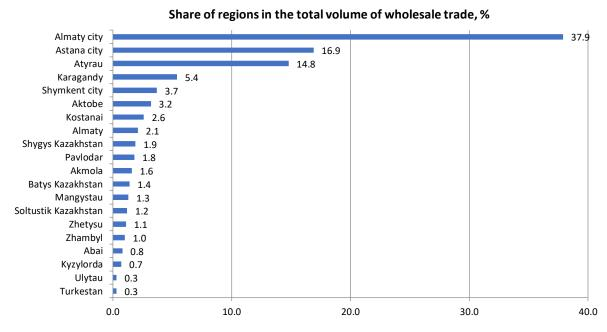
Picture 1. Physical volume index by industry Trade, in % to the corresponding period of the previous year





The volume of wholesale trade in January-December 2023 amounted to 41769.4 billion tenge, or 112.8% compared to the corresponding period in 2022. Non-food products and industrial and technical products (82.7%) dominate in the structure of wholesale trade.

The largest share in the total wholesale trade of the republic in January-December 2023 falls on Almaty city (37.9%), Astana city (16.9%), Atyrau region (14.8%), Karaganda region (5.4%).



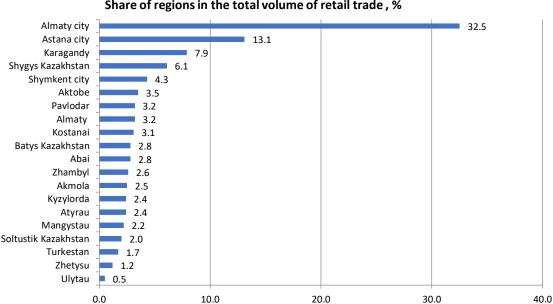
The volume of retail trade in January-December 2023 amounted to 19234.2 billion tenge, which is 7.7% more than the level of the corresponding period in 2022. Retail sales of good increased by trading enterprises to 12.1%, by individual entrepreneurs, including those trading in markets, decreased by 0.4% compared to January-December 2022.

From the beginning of the year, the turnover from the retail sale of goods by enterprises of private ownership received in the amount of 17367.8 billion tenge (90.3% of the total volume of retail trade), foreign ownership -1866.5 billion tenge (9.7%).

As of January 1, 2024, the volume of commodity stocks of trading enterprises (for reporting enterprises) in retail trade amounted to 1521 billion tenge, in trading days - 61 days.

The share of food products in the total volume of retail trade is 32.7%, non-food products - 67.3%. The volume of sales of food products compared with January-December 2022 decreased by 3.4%, non-food products increased by 14%.

The largest share in the total retail trade of the republic in January-December 2023 falls on Almaty city (32.5%), Astana city (13.1%), Karaganda city (7.9%) and Shygys Kazakhstan region (6.1%).



Share of regions in the total volume of retail trade, %

3. Glossary

Retail trade - resale (sale without processing) of new and used goods to the public for personal consumption, home use or disposal.

Wholesale trade - resale (sale without processing) of new and used goods to retailers, industrial, commercial, institutional or professional users or other wholesalers, as well as persons acting as agents or brokers when purchasing goods on behalf of such persons or companies or selling goods to them.

Index of the physical volume - a relative indicator that characterizes the change in the volume of sales of commodity mass (quantitative factor of commodity turnover) in the current period compared to the base one.

Commodity stocks - the amount of goods in cash or in kind, located in trading enterprises, in warehouses, in transit on a certain date.

4. Methodological explanation

The volume of sales of goods and services characterizes the amount of cash proceeds received for the sold goods, products and services rendered for cash and non-cash payments.

The index of the physical volume of turnover shows how the turnover changes as a result of changes only in its physical volume, excluding the influence of price changes.

To calculate the index of the physical volume of sales of goods (services), the turnovers of the reporting and base periods are compared in the prices of the same period taken as the base period (in constant prices.

5. Links to related publications

The volume of sales of goods and services in the Republic of Kazakhstan January-December 2023

The volume of services rendered for the maintenance and repair of cars

The volume of services rendered for the provision and provision of food and beverages

Volume of wholesale trade

6. Useful links

"Methodology for the formation of indicators for domestic trade statistics"

"Methodology for constructing the consumer price index (CPI)"

"On the volume of sales of goods and services, Quality Report, 2022"

"Statistics of domestic trade, Information and analytical system "Taldau"

Responsible for the release: Department of Services and Energy Statistics	Department Director:	Executor:	Address:
	G. Karaulova Tel. +7 7172 749060	A.Nyssanbay	010000, Astana
		Tel. +7 7172 749336	Mangilik el avenue, 8 House of Ministries, entrance 4